

# OT FIT 30/220-240/800 CS T-G

OPTOTRONIC FIT CS Track | Compact constant current LED driver - Non dimmable



#### Product family features

- Supply voltage: 220...240 V
- Line frequency: 50 Hz | 60 Hz
- Line voltage: 198...264 V
- Lifetime: up to 50,000 h (temperature at T<sub>c</sub> = 75 °C, max. 10 % failure rate)

### Product family benefits

- High quality of light thanks to low output ripple current
- High flexibility due to four different output currents per type
- Short housing for minimum distance between spotlights
- SELV system

#### Areas of application

- Track lights
- Shops and hospitality: retail, hotels, restaurants

### Technical data

### **Electrical data**

Nominal input voltage	220240 V
Mains frequency	50/60 Hz
Input voltage AC	198264 V
Total harmonic distortion	< 10 % <sup>1)</sup>
Power factor $\lambda$	086C097 <sup>2)</sup>
Efficiency in full-load	87 % <sup>3)</sup>
Device power loss	4.4 W <sup>4)</sup>
Protective conductor current	<0.7 mA
Inrush current	$\leq$ 20 A <sup>5)</sup>
Max. ECG no. on circuit breaker 10 A (B)	15
Max. ECG no. on circuit breaker 16 A (B)	25
Surge capability (L/N-Ground)	2 kV
Surge capability (L-N)	1 kV
Nominal output voltage	2542 V
U-OUT (working voltage)	60 V
Nominal output current	600 / 700 / 750 / 800 mA
Output current tolerance	±7.5 %
Default output current	800 mA
Output ripple current (100 Hz)	< 5 % <sup>6)</sup>
Output PSTLM	≤1
Output SVM	≤0.4
Nominal output power	1533.6 W
Maximum output power	33.6 W
Galvanic isolation primary/secondary	SELV
Current set	DipSwitch

<sup>1)</sup> Full load, 230V, 50 Hz

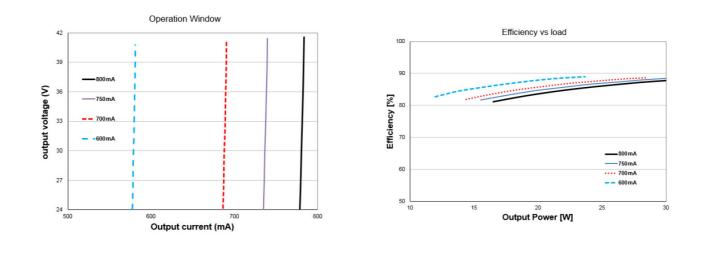
 $^{2)}$  Full load at 230 V/50 Hz

<sup>3)</sup> at 230 V, 50 Hz

<sup>4)</sup> At 230 V, Input power 38 W max.

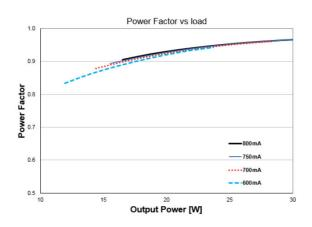
<sup>5)</sup> t = 200  $\mu$ s (measured at 50 % l peak)

<sup>6)</sup> Ripple / average @ 100 Hz

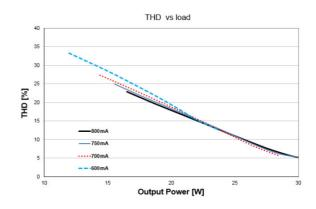


OT FIT 30 CS T Operating Window

OT FIT 30 CS T Typical Efficiency vs. Load (230 V 50 Hz)

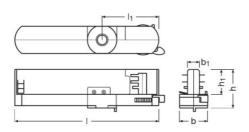


OT FIT 30 CS T Typical Power Factor vs. Load



OT FIT 30 CS T Typical THD Vs Load

## **Dimensions & weight**



Product weight	6340 g
Cable cross-section, output side	0.20.75 mm <sup>2</sup>
Wire preparation length, output side	78 mm
Length	1620 mm
Width	320 mm
Height	41 mm

### **Colors & materials**

Casing material	Plastic
Product color	GREY RAL 7040

### **Temperatures & operating conditions**

Ambient temperature range	-20+35 °C
Maximum temperature at tc test point	75 °C <sup>1)</sup>
Max.housing temperature in case of fault	110 °C
Temperature range at storage	-2080 °C <sup>2)</sup>
Permitted rel. humidity during operation	585 % <sup>3)</sup>

<sup>1)</sup> Measured on tc point indicated of the product label.

<sup>2)</sup> Cool down before operating

<sup>3)</sup> Non-condensing

#### Lifespan

50000 h <sup>1)</sup>

<sup>1)</sup> At maximum T<sub>c</sub> = 75°C / 10% failure rate

### Additional product data

OT FIT 30/220-240/800 CS T-G

Compatible track systems	Nuco / Ivela / EUTRAC / GLOBAL / STAFF / NORLUX
	1)

 $^{1)}$  The compatibility may become invalid when the critical track dimension is modified by the brand owner in case of engineering change or optimization in the future

### Capabilities

Dimmable	No
Overheating protection	Automatic reversible
Overload protection	Yes
Short-circuit protection	Yes
No-load proof	Yes
Intended for no-load operation	No
Max. cable length to lamp/LED module	2.0 m <sup>1)</sup>
Suitable for fixtures with prot. class	П
Type of connection, input side	-
Type of connection, output side	Push terminal
Number of channels	1

1) Output wires must be routed as close as possible to each other

### Programming

Programming device	DIPswitch
--------------------	-----------

### Certificates & standards

Approval marks – approval	CE / ENEC / EAC / CQC / RCM <sup>1)</sup>
Standards	Acc. to IEC 61347-1/Acc. to IEC 61347-2-13/Acc. to IEC 62384/Acc. to CISPR 15/Acc. to IEC 61000-3- 2/Acc. to IEC 61000-3-3/Acc. to IEC 61547
Type of protection	IP20
Protection class	11

<sup>1)</sup> In preparation

### Logistical data

### **Environmental information**

# Information according Art. 33 of EU Regulation (EC) 1907/2006 (REACh)

Date of Declaration	21-11-2023
Primary Article Identifier	4062172131810
Candidate List Substance 1	Lead
CAS No. of substance 1	7439-92-1

OT FIT 30/220-240/800 CS T-G

Safe Use Instruction	The identification of the Candidate List substance is sufficient to allow safe use of the article.
Declaration No. in SCIP database	cedf1ac5-70a7-498c-9428-6eb6450678f2

#### Download Data

	File
1	User instruction OPTOTRONIC LED Power Supply
7	Certificates OT FIT CS T ENEC 35 112153 180423
7	Declarations of conformity OT FIT CS T CE 4177698 220322
1	Declarations of conformity OT FIT CS T UK DoC 4281105 220322
Q	CAD data OT FIT 20 30 40 CS T STEP 210521

#### Ecodesign regulation information:

Intended for use with LED modules.

The forward voltage of the LED light source shall be within the defined operating window of the control gear in all operating conditions including dimming if applicable.

Separate control gear and light sources must be disposed of at certified disposal companies in accordance with Directive 2012/19/EU (WEEE) in the EU and with Waste Electrical and Electronic Equipment (WEEE) Regulations 2013 in the UK. For this purpose, collection points for recycling centres and take-back systems (CRSO) are available from retailers or private disposal companies, which accept separate control gear and light sources free of charge. In this way, raw materials are conserved and materials are recycled.

#### Logistical Data

Product code	Product description	Packaging unit (Pieces/Unit)	Dimensions (length x width x height)	Volume	Gross weight
4062172131810	OT FIT 30/220-240/800 CS T-G	Shipping carton box 20	425 mm x 241 mm x 141 mm	14.44 dm³	2947.00 g

The mentioned product code describes the smallest quantity unit which can be ordered. One shipping unit can contain one or more single products. When placing an order, for the quantity please enter single or multiples of a shipping unit.

Accessories Optional		
Product description	Accessory name	Accessory code

OT FIT 30/220-240/800 CS T-G Track Joint

4062172228183

### Disclaimer

Subject to change without notice. Errors and omission excepted. Always make sure to use the most recent release.